
Softline

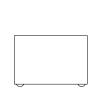




Softline

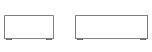
Designed by Tait

The smooth, curves of Softline define this series of planters, ideal for bringing green living to a space, whether home or work, outdoors or in. Available in a range of sizes and spectrum of colours, Softline has a versatility to suit your chosen flora, fauna and plants. Mobility is ensured owing to handy castors concealed within the planter base (excluding Softline Mini), whilst its fully welded construction allows you to plant directly into the base or hide pots.









Softline Planter 450mm x 450mm x 300mm H (17.75in. x 11.75in. x) 450mm x 450mm x 400mm H (17.75in. x 17.75in. x 15.75in. H) Softline Planter Tall 450mm x 450mm x 600mm H (17.75in. x 17.75in. x 23.5in. H) Softline Planter Wide 900mm x 450mm x 400mm H (35.5in. x 17.75in. x 15.75in. H) Softline Mini 150mm x 300mm x 150mm H (6in. x 11.75in. x 6in. H) 150mm x 450mm x 150mm H (6in. x 17.75in. x 6in. H)

Materials

Aluminium sheet. Stainless steel castors (excluding Softline Mini). Rubber feet (Softline Mini only). Aluminium plant pot lids (Softline Mini only).

Finishes

Aluminium sheets can be powder coated in a range of UV-stable colours.

Customisation Custom sizes available (excluding Softline Mini) Extra Notes

Softline is designed to work with 400mm/15.75in. standard pot sizes. Softline Mini is designed to work with 140mm/5.5in. standard pot sizes.

Care, Maintenance & Warranty Five-year structural warranty.

Suitable Conditions

Made by Tait in Australia





MADEBYTAIT.COM.AU