


Ology height-adjustable desk





Designed for Wellbeing

The health of any organization is dependent on the wellbeing of its employees. A health-conscious workplace safeguards the company's most significant investment—its people—ensuring maximum efficiency and innovation.

The Ology[™] height-adjustable desk is designed to support the physiology and biology of workers to make the workplace a more health-conscious environment.



Workplace Wellbeing: A Global Challenge

Maintaining wellbeing in the workplace is a challenge. Workers are experiencing neck and back pain, resulting in lack of energy and focus, along with other negative effects of sedentary workstyles. With an increasingly mobile workforce, employees are sharing desks more frequently, exposing workers to millions of microbes on office worksurfaces.

This negative effect on workers' physiology and biology can lead to increased absenteeism, decreased productivity, chronic disability and a decline in organizational performance.

A desk that supports the physical wellbeing of each individual also supports the wellbeing of the business, making it a key asset to any organization.



of workers will report to work when sick. *Lancaster University Ellipse Insurance Group*



of workers experience discomfort on the job. *fastcodesign.com*


37%

of workers felt they weren't doing their best because of discomfort on the job. *fastcodesign.com*











PROGRAMMABLE USER INTERFACE Adjust the worksurface to any height or to one of four programmed heights, including a comfortable standing collaboration height.




INTUITIVE USER INTERFACE Press a flush-mount button to adjust the worksurface height anywhere from seated to standing height. Available with or without antimicrobial treatment.

Encouraging Healthy Postures

Adults spend 50%–70% of their time sitting,' which can lead to significant decline in overall physiological health. With this in mind, Ology's intuitive design encourages posture changes throughout the day. Two user interface options enable workers to quickly and quietly change positions without disruption of individual or office workflows.

Simplifying Collaboration

To accommodate impromptu stand-up meetings, Ology automatically adjusts with the touch of a button. Whether quickly touching base or engaging in a spur-of-the-moment brainstorming session, workers can be face-to-face in an instant, encouraging collaboration and movement throughout the day.







Integrated rail with SOTO shelf and access to power

Supporting Diverse Workstyles

Different workstyles require different ergonomic support—and Ology provides just that. The integrated rail supports adjustable monitor arms, lighting and worktools, while power and data remain within reach.

Integrated rail with screen and access to power







OPTIONAL ANTIMICROBIAL PROTECTION Offered on frequently touched areas of the worksurface, such as the desk pad, the integrated soft edge or the intuitive user interface.

Health-Conscious Environment

Eighty percent of infections are transmitted by touch—which makes the workplace a haven for microbes. In order to support the wellbeing of workers, Ology offers optional built-in germ-fighting technology on select worksurface touchpoints. Bactiblock[®] is a naturally sourced, highly efficient antimicrobial protection that can be molded into the desk's most-touched components. This durable, long-lasting solution supports the health of workers far into the future.

10 MILLION

germs are found on the typical desk. University of Arizona, 2009

STATEMENT OF LINE

CABLE MANAGEMENT





Height range: • 22.6"-48.7" Meets BIFMA G1-2013 Obstruction sensing

Corner style: Square or radius

Top shapes:

a. Rectangular D: 23", 24", 29", 30", 35", 36"; W: 34"-76" b. Tapered D: 23"/29", 24"/30", 29"/23", 30"/24"; W: 58"-76" c. 90° D: 23", 24"; W: 40"-76" d. 120° D: 23"/24"; W: 34"-64"

Note: desk widths are parametric to 1/16"

Independently tested and compliant with applicable U.S. and Canadian safety standards.



Legs available in:

7241 Arctic White

7207 Black 7360 Merle

4799 Platinum Metallic

Worksurfaces are available in laminate, veneer, OLL, custom stain.

Colors are representative and may vary slightly from actual material. For further options, visit us online.





Cable basket

Cable riser

Cable brackets

PRIVACY OPTIONS





Privacy and modesty screens are available to connect to the integrated rail.

SUSTAINABILITY

At its heart, sustainability at Steelcase is about people. It's about creating and supporting the economic, environmental and social conditions that allow people and communities to reach their full potential.

Research and insights direct our path. It's not only about creating goods, it's about creating good. It's not only about creating value, it's about living our values. It's not just about reducing our footprint, it's about expanding our reach. It's about creating lasting and meaningful change to enable the long-term wellbeing of current and future generations.

Innovative products and solutions result. In the development of our products, we work to consider each stage of the life cycle: from materials extraction, production, transport, use and reuse, until the end of its life. We demonstrate performance through third-party verified certifications and voluntary product declarations.

Steelcase's sustainability promises, actions, and results are communicated in an annual Corporate Sustainability Report.





Grommet



Modesty panels are available in laminate and veneer in widths from 34" to 76". Widths are parametric to 1/16".



SCS Indoor Advantage[™] certified

BIFMA level[™] 2 certified

Steelcase®

Call 800.333.9939 or visit Steelcase.com

f facebook.com/Steelcase

y twitter.com/Steelcase

youtube.com/SteelcaseTV

Item #15-0001061 1/16 ©2016 Steelcase Inc. All rights reserved. All specifications subject to change without notice. Trademarks used herein are the property of Steelcase Inc. or of their respective owners. Printed in U.S.A. FSC certified.