RETREAT 2.1 Technical Specifications

RETREAT 2.1 is perfect for a small meeting or collaborative workspace. Providing room for up to four people, RETREAT 2.1 is designed for task meetings, private conversations, and a place to escape the busy work environment. Quick to install, the 2.1 workspace is ideal for any workplace setting.

VENTILATION]]]

Low noise, sensor-controlled ventilation system with constant air exchange via top and base outlets with internal fan systems.

ENVIRONMENTAL DATA

60% recycled content to PET. Sustainably sourced timber FSC timber available on request.

昷 SERVICES

Seamless mechanical services integration with allowances for sprinklers and smoke detector.

INSTALLATION RETREAT 2.1 requires 2 men for 3-4 hours.

OVERHEAD DOWN LIGHTS Dimmable touch activated

PERFORMANCE

Acoustic materials used for internal and external surfaces provide ambient noise reduction and minimise noise reverberation from the surrounding office.

ACCESS

RETREAT sits flush on the floor with a rubber seal for acoustic protection, there is no step or floor base to incumber entry.

Quick cont Quick connection to mains power using standard sockets.

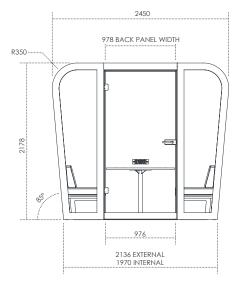
WARRANTY

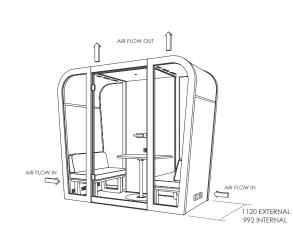
7 year structural warranty.





PRODUCT DATA





Product dimensions

External dimensions Internal dimensions People

2135/2450W x 1120D x 2180mmH 1970/2286W x 990D x 2092mmH 2-4

Ventilation

QTY of fans 8 total; 4 draw in through side, 4 draw out through ceiling Air flow rate 117.2CFM 24V DC Input User motion detected to 30sec / 3min / 10min

Power

Output

Mains supply

Cord from booth

10 amps 3 metres 3 gang; 2x Power, 1x USB A, 1x USB C

Lighting

Input 24V 85lm/W Lumen output LED options Natural white User motion detected to 30sec / 3min / 10min

Socket options AUS UK



Motion sensor

Passive infrared sensor Running time options 30sec / 3min / 10min

Overhead down light

Natural white Touch activated dimmable

P

PET Composition Sustainability VOC emission	100% PET, 60-68% recycled Greentag certified. Greenrate level: A <0.004mg/m²/hr
Structure Faced plywood Internal External	64mm hoop pine plywood Acoustic wall paneling Acoustic wall covering
Door Door dimensions Door weight Disabled access Door hardware Drop seal	1009W x 2068H x 8mm frameless toughened glass 40kg Wheelchair accessible Stainless steel or matte black Engaged when door is closed
Floor Levelling Floor	Adjustable glides No floor - sealed perimeter
Install Time People required	3-4 hours 2
Fire safety Fire alarm Smoke detection Sprinkler compatible	Provision provided on request Provision provided on request Provision provided on request
Cleaning PET / Upholstery Timber	Refer to product care and maintainence guide Refer to product care and maintainence guide



sales@square-bear.com TECHNICAL SPECIFICATIONS | www.square-bear.com

OPTIONS & FINISHES

RETREAT 2.1 back options



Glass back

PET back

RETREAT 2.1 table options



Centre table low Dimensions Height from floor Worktop finish Edge finish

940x600x25mm Dimensions 720mmH Height from White or black worktop Worktop fin Natural or black stain Edge finish



Centre table highDimensions940x600x25mmHeight from floor1050mmHWorktop finishWhite or black worktopEdge finishNatural or black stain

Timber finishes

Black Stain

Sofa upholstery finishes




Natural

Blazer Silcoates Blazer Surrey

Blazer St Andrews

Interior / exterior finishes



*Contact Square-Bear Acoustics for custom colour options.



SQUARE BEAR

© Copyright 2021 All Rights Reserved

HEAD OFFICE

Unit 6/80 Jedda Road, Prestons New South Wales 2170, Australia P: +61 (0)2 9189 1444 sales@square-bear.com

SYDNEY SHOWROOM

120 Bourke Street, Woolloomooloo New South Wales 2011, Australia

www.square-bear.com



RETREAT 2.1 sales@square-bear.com TECHNICAL SPECIFICATIONS www.square-bear.com

FREE YOUR MIND