Tempo

5761

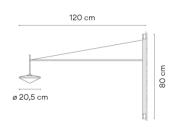
Design By Lievore Altherr

Wall lamp. An adjustable rod emerges from the base attached to the wall, with blown glass diffuser and a tensing cable that permits precise adjustment of the height of the glass tulip. Connection without plug. LED light source.

Model Sheet







37 Terra Red NCS S 4040-Y70R 58 Cream **RAL 7044** 18 Graphite ADAPTA RF 9913 WX

LED temperature

2700 K

DALI-2 / Push; 1-10V / Casambi Dimming

Built-in Instalation type

Body: Steel Materials

Diffuser: Blown-glass LED support: Aluminum

1 x LED 4W 350mA Light source

E

CRI>90 550 lm 110 LED

2700 K

Constant Current 350 220~240 V V 50~60 Hz HZ Driver

Built-in version Remarks

> □ F Dimmable LED IP20 50-60Hz

Wall Lamps **Application**

2 Box **Packaging**

0.858 m x 1.18 m x 0.072 m Gross weigth 4.5 Net weigth 2.4 Vol. 0.0877

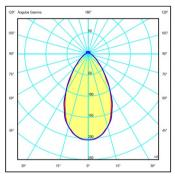
Lighting effect

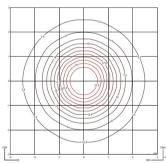
Volumetric Diffuser

Subtly directed, diffused light that generates a soft hierarchy of light on to the illuminated surface

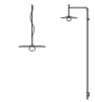


Photometric Data





Other Applications



All of our products come with a five-year warranty. Check our legal terms at www.vibia.com/warranty