Tempo



5760

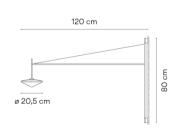
Design By Lievore Altherr

Wall lamp. An adjustable rod emerges from the base attached to the wall, with blown glass diffuser and a tensing cable that permits precise adjustment of the height of the glass tulip. Connection with plug. LED light source.

Model Sheet









LED temperature color

2700 K

· ·

Dimming

Push

Instalation type

Surface Canopy

Materials Body: Steel

Diffuser: Blown-glass LED support: Aluminum

Light source 1 x LED 4W 350mA

E

LED CRI>90 440.81 lm 110

2700 K

Driver Constant Current 350

220~240 V V 50~60 Hz HZ

Remarks Dimmer switch on the cable

Application Wall Lamps

Packaging 2 Box

0.858 m x 1.18 m x 0.072 m Gross weigth 4.5 Net weigth 2.4 Vol. 0.0877

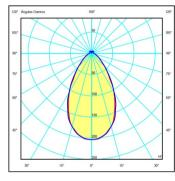
Lighting effect

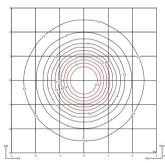
Volumetric Diffuser

Subtly directed, diffused light that generates a soft hierarchy of light on to the illuminated surface



Photometric Data





Other Applications



All of our products come with a five-year warranty. Check our legal terms at www.vibia.com/warranty